
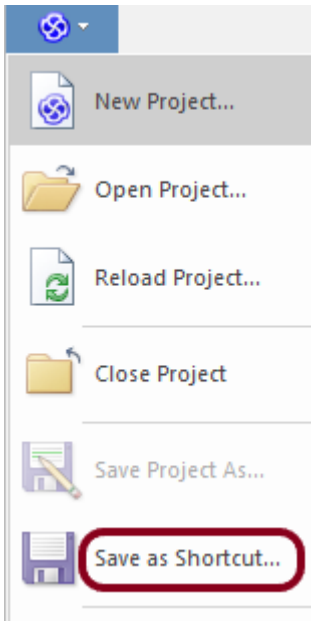


EA Shortcut

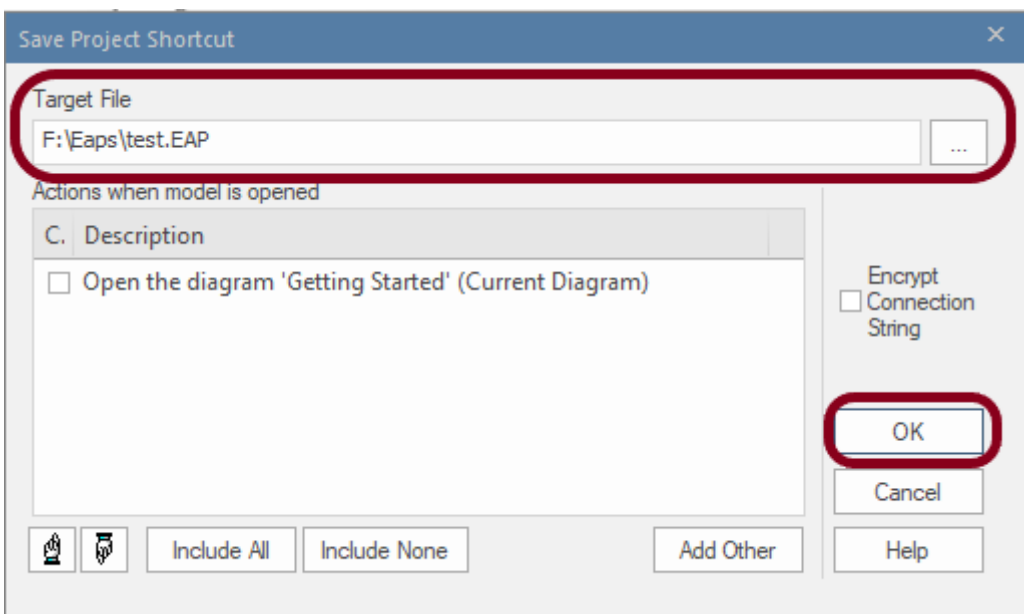
To create a shortcut, you *must have Enterprise Architect installed and be connected to the EA repository.*

If we have managed to connect to the repository and have an open project, click on the EA icon in the upper left corner 



Click on **Save as Shortcut...** select the path and click OK.

(we recommend saving the path to your history clipboard using ctrl+c and opening the file beforehand to see if it redirects you to the repository)



Now, in the EA Shortcut configuration, enter the path to the EAP file and the user with the password to the repository, if security is enabled. The generate button is optional.


EA Shortcut


Cesta k EAP souboru

C:\Dataprojekt\EaShortcuts\LocalMySQL.eap

Uživatelské jméno k EAP souboru

Heslo k EAP souboru

 OTESTOVAT EAP PŘIPOJENÍ A PODLE ODBC VYGENEROVAT
PŘIPOJOVACÍ ŘETĚZEC DO EA DATABÁZE

 RepoEaShortcut

(If your EA database is MySQL or PostgreSQL, you use ODBC to connect to EA. You can use the blue bordered button to generate a connection string to your database).

Revision #2

Created 7 April 2022 13:38:57

Updated 4 May 2022 06:12:21