



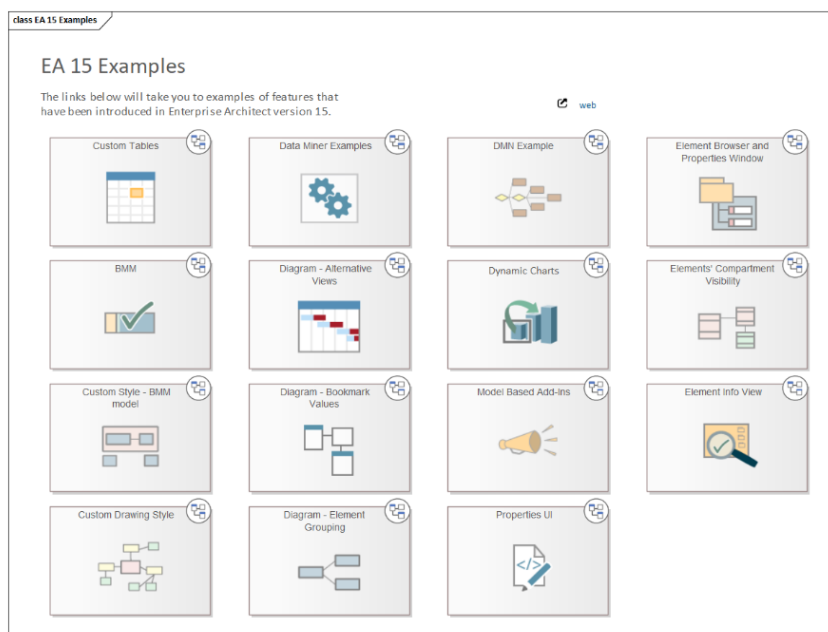


Description of commands in the context menu

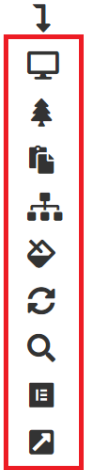
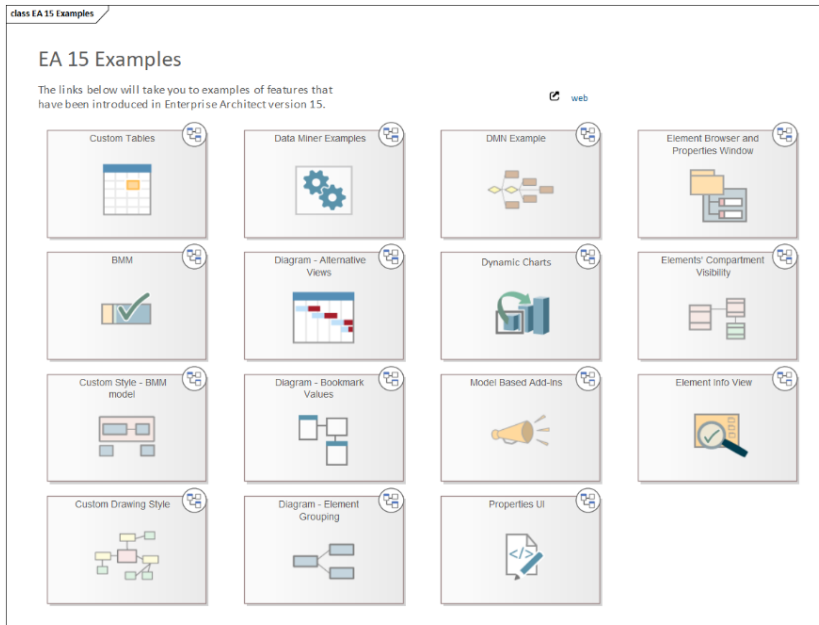
The context menu can be applied to the repository item whose detail is currently displayed. The elements of this context menu may vary depending on the type of element that is displayed. Thus, different commands may be available if the diagram detail is displayed and different commands if the element detail is displayed. Some commands are common to all types and are therefore always displayed.

Use  to display the context menu.

EA 15 Examples     



To open a drop-down menu of options related to an artifact, the user left-clicks on the arrow icon in the upper right corner of the artifact detail.



The menu is unpacked.

List of context menu commands:

- [Full Screen](#)
- [Find in the Repository Browser](#)
- [Copy URL](#)
- [Copy EA Address](#)
- [URL for Direct Access](#)
- [Forced Refresh](#)
- [Zoom](#)
- [Elements in the Diagram](#)

Revision #13

Created 31 May 2022 09:17:45

Updated 9 January 2024 12:32:43 by Karolína Kavanová